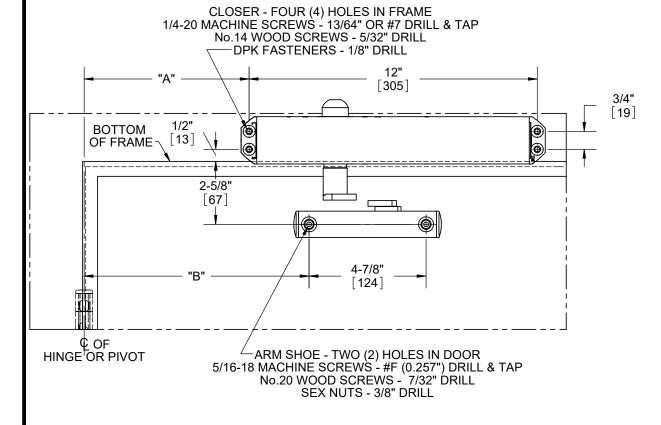
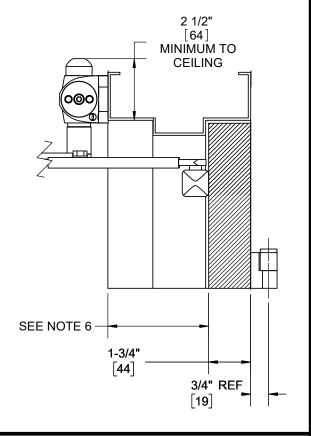
NOTES:

- 1) DO NOT SCALE THIS DRAWING
- 2) DIMENSIONS ARE IN INCHES / [MM]
- 3) RIGHT HAND DOOR IS SHOWN
- 4) CAUTION: SEX NUTS ARE REQUIRED FOR ATTACHMENT OF COMPONENTS TO UNREINFORCED DOORS AND TO WOOD OR PLASTIC FACE COMPOSITE TYPE FIRE DOORS, UNLESS AN ALTERNATIVE METHOD IS IDENTIFIED IN THE INDIVIDUAL DOOR MANUFACTURER'S LISTINGS.
- 5) OPTIONAL DPK FASTENERS (DPK86) FOR STEEL DOOR & FRAME ONLY
- 6) SEE CATALOG FOR REVEAL INFORMATION

ANGLE OF ANGLE OF DIMENSION DIMENSION "B" HOLD OPEN CUSHION "A" (CLOSER) (ARM SHOE) 7-3/8" 9-7/8" 85° 86° - 96° [187] [251] 6-7/8" 9-3/8" 90° 91° - 101° [175] [238] 6" 8-1/2" 100° 101° - 111° [152] [216]





DOOR CLOSER MODELS: 8600 SISJH SPRING INTEGRA STOP TOP JAMB INSTALLATION HOLD OPEN PUSH SIDE MOUNT

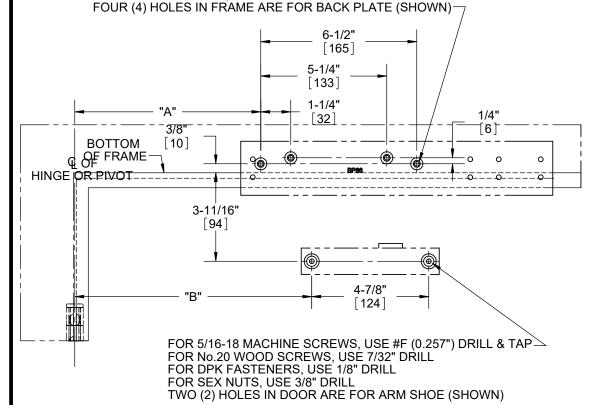


dormakaba USA Inc DORMA DRIVE REAMSTOWN, PA 17567 800 523 8483

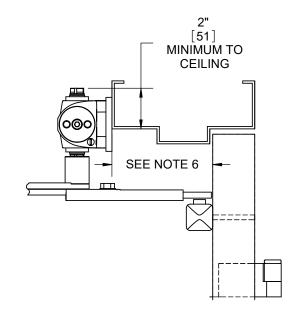
NOTES:

- 1) DO NOT SCALE THIS DRAWING
- 2) DIMENSIONS ARE IN INCHES / [MM]
- 3) RIGHT HAND DOOR IS SHOWN
- 4) CAUTION: SEX NUTS ARE REQUIRED FOR ATTACHMENT OF COMPONENTS TO UNREINFORCED DOORS AND TO WOOD OR PLASTIC FACE COMPOSITE TYPE FIRE DOORS, UNLESS AN ALTERNATIVE METHOD IS IDENTIFIED IN THE INDIVIDUAL DOOR MANUFACTURER'S LISTINGS.
- 5) OPTIONAL DPK FASTENERS (DPK86) FOR STEEL DOOR & FRAME ONLY
- 6) SEE CATALOG FOR REVEAL INFORMATION

FOR 1/4-20 MACHINE SCREWS, USE 13/64" OR #7 DRILL & TAP FOR No.14 WOOD SCREWS, USE 5/32" DRILL FOR DPK FASTENERS, USE 1/8" DRILL



ANGLE OF HOLD OPEN		DIMENSION "A" (BACK PLATE)	DIMENSION "B" (ARM SHOE)
85°	86°-96°	7-3/4" [197]	9-7/8" [251]
90°	91° - 101°	7-1/4" [184]	9-3/8" [238]
100°	101° - 111°	6-3/8" [162]	8-1/2" [216]



DOOR CLOSER MODELS: 8616 SISJH TOP JAMB INSTALLATION (PUSH SIDE MOUNT) WITH BACK PLATES BP86 & BP86FC SPRING INTEGRA CUSHION ARM



dormakaba USA Inc DORMA DRIVE REAMSTOWN, PA 17567 800 523 8483 TMP NO. 08280834

PAGE 1 OF 1

REV. 3-21

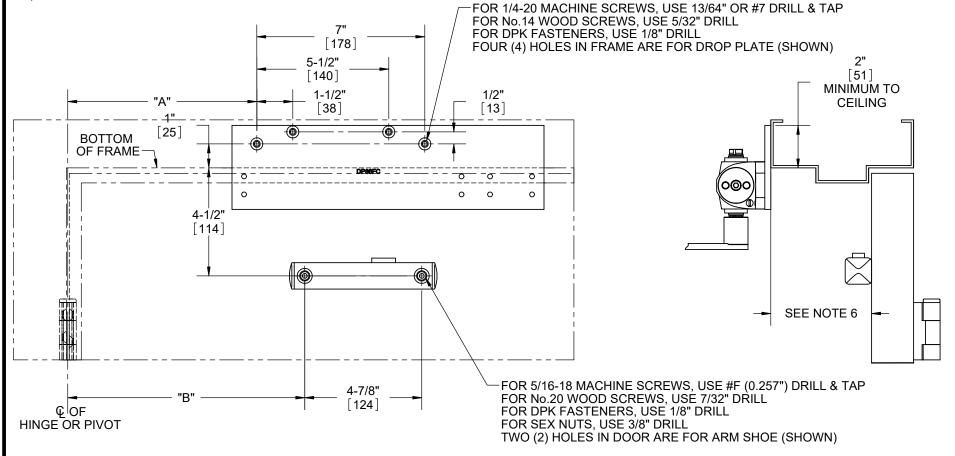
Always consult dormakaba's web site for latest template at www.dormakaba.us or call 1-800-523-8483.

NOTES:

- 1) DO NOT SCALE THIS DRAWING
- 2) DIMENSIONS ARE IN INCHES / [MM]
- 3) RIGHT HAND DOOR IS SHOWN
- 4) CAUTION: SEX NUTS ARE REQUIRED FOR ATTACHMENT OF COMPONENTS TO UNREINFORCED DOORS AND TO WOOD OR PLASTIC FACE COMPOSITE TYPE FIRE DOORS, UNLESS AN ALTERNATIVE METHOD IS IDENTIFIED IN THE INDIVIDUAL DOOR MANUFACTURER'S LISTINGS.
- 5) OPTIONAL DPK FASTENERS (DPK86) FOR STEEL DOOR & FRAME ONLY

		REVEAL		

ANGLE OF HOLD OPEN		DIMENSION "A" (DROP PLATE)	DIMENSION "B" (ARM SHOE)
85°	86° - 96°	7-7/8"	9-7/8"
		[200]	[251]
90°	91° - 101°	7-3/8"	9-3/8"
90		[187]	[238]
100°	101° - 111°	6-1/2"	8-1/2"
		[165]	[216]



DOOR CLOSER MODELS: 8616 SISJH TOP JAMB INSTALLATION (PUSH SIDE MOUNT) WITH DROP PLATE DP86 SPRING INTEGRA CUSHION ARM

dormakaba

dormakaba USA Inc DORMA DRIVE REAMSTOWN, PA 17567 800 523 8483